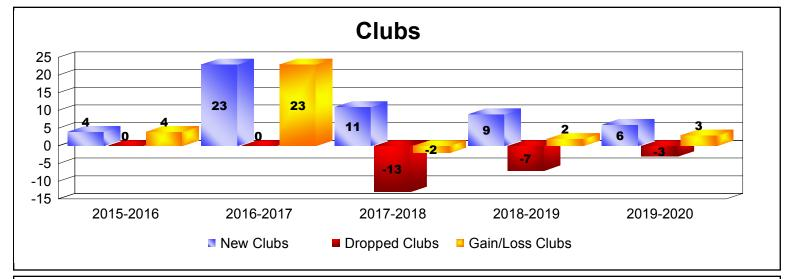
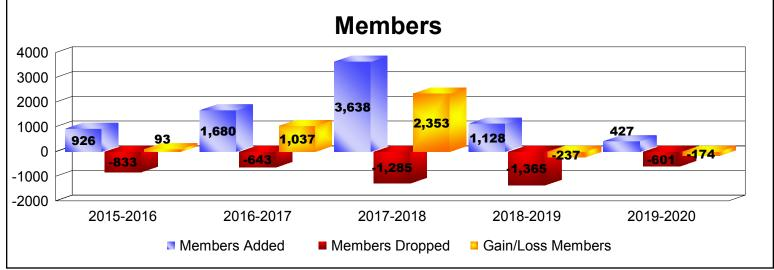
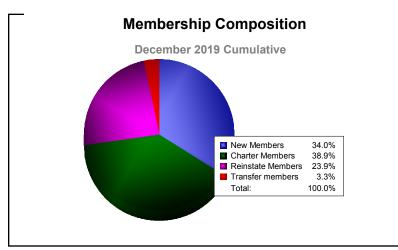
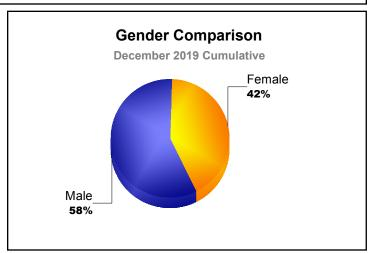
District 3234D2 As of December 2019 Cumulative

Year	New Clubs	Dropped Clubs	Gain/ Loss Clubs	New Members	Charter Members	Reinstate Members	Transfer Members	Total Member Added	Total Members Dropped	Gain/ Loss Members
2015-2016	4	0	4	643	164	69	50	926	-833	93
2016-2017	23	0	23	1057	546	44	33	1680	-643	1037
2017-2018	11	-13	-2	3252	264	93	29	3638	-1285	2353
2018-2019	9	-7	2	687	330	79	32	1128	-1365	-237
2019-2020	6	-3	3	145	166	102	14	427	-601	-174
Average	11	-5	6	1157	294	77	32	1560	-945	614









MBR0065 Page 1 of 1 1/6/2020 4:34:53AM